DKM-409-PRO-AT

NETWORK ANALYSER

- 1MB RECORD MEMORY
- HARMONIC ANALYSIS
- SCOPEMETER
- 3 x 4-20mA ANALOG OUTPUTS
- 4 DIGITAL INPUTS
- 2 RELAY OUTPUTS



INTRODUCTION

The DKM-409 is a precision instrument designed for displaying, logging and remote monitoring of various AC parameters in a 3-phase network.

The power supply of the unit is isolated. The supply range is 100-265V-AC and 88-400V-DC allowing universal use in AC and DC systems.

The unit has 3 x 4-20mA analog outputs. Any measurement can be output as analog value.

The unit has 4 digital inputs and 2 relay outputs with programmable functionality, selected from a list

Thanks to its isolated RS-485 Modbus RTU comport, the device is free from ground potential difference issues and data are safely transferred to automation and monitoring systems.

The device has 1MB (optional 16MB) internal memory for the record of all electrical parameters with required frequency. Records are read through Modbus.

The graphic screen allows display of waveforms and harmonic analysis graphs.

The user configurable screen where any measured parameter set can be displayed, transforms the unit to a custom designed measurement panel.

MEASUREMENTS

Ph-N and Ph-Ph volts: V1-V2-V3-U12-U23-U31-Phase and neutral currents: I1-I2-I3-In Phase and total, active/reactive/apparent powers: P1-P2-P3-Q1-Q2-Q3-S1-S2-S3- Σ P- Σ Q- Σ S Ph and total power factor: pf1-pf2-pf3- Σ pf Active and reactive counters: Pimp1-Pexp1-Qcap1-Qind1, Pimp2-Pexp2-Qcap2-Qind2 User counters: USR1-USR2-USR3-USR4 2...49 Harmonics of any voltage or current

FEATURES

True RMS measurements
0.5% measurement accuracy
Low voltage DC supply version available
Internal 1MB record memory (optional 16MB)
Harmonic distortion display (49 harmonics)
Oscilloscope, waveform display
Max demand display
User configurable display screen
Fully isolated RS-485 serial port
MODBUS-RTU communication
2 configurable relay outputs
Energy pulse output capability
4 optically isolated, configurable digital inputs
3 isolated, programmable 4-20mA analog out

Independent mains/generator energy metering
Configurable user counters
Voltage transformer ratio for MV applications
Password protected front panel programming
Free configuration program
Mini-USB port for programming
High visibility, 128x64 pixels graphic LCD
Reduced panel depth
Wide supply range 100-265VAC / 88-400VDC
Wide operating temperature range
Sealed front panel (IP54)

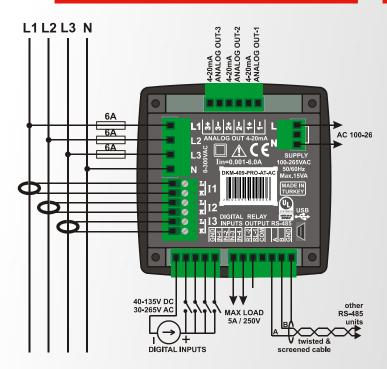
Switched dual active-reactive power counters



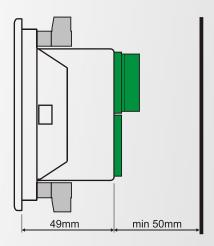
Plug-in connection system



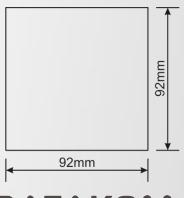
CONNECTION DIAGRAM



MOUNTING TOLERANCES



PANEL CUTOUT DIMENSIONS



TECHNICAL SPECIFICATIONS

Power Supply Input:

100-265V AC (± 15%), 50 - 60Hz (± 10%)

88-400V DC

Measurement Input Range:

Voltage: 7 - 300 V AC (L-N)

14 - 520 V AC (L-L)

0.001 - 6.0 A AC Current:

30 - 100 Hz Frequency:

Accuracy:

Voltage: 0.5%+1digit **Current:** 0.5%+1 digit Frequency: 0.5%+1 digit Power (kW,kVAr): 1.0%+2digit Power factor: 0.5%+1digit

Withstanding:

Current: 100 A AC during 1 sec. Voltage: 1300 V AC (continuous)

Analog outputs: Active, 4-20mA

Precision: 16bit

Measurement Range:

CT range: 5/5A to 25000/5A V.T range: 0.1/1 to 5000.0/1 kW range: 1.0 kW to 5000 MW

Power Consumption: < 15 VA

Voltage burden: < 0.02VA per phase **Current burden:** < 0.5VA per phase 5A @ 250V AC **Relay Outputs:**

Digital Inputs:

Active level: 40 to 135V-DC

or 30 to 265V AC

Min pulse: 250ms.

Isolation: 1000V AC, 1 minute

Serial Port:

Signal level: RS-485 Protocol: Modbus RTU

Data Rate: adj. 2400-115200 bauds 500V AC, 1 minute Isolation:

Operating Temperature:

-20°C to +70°C (-4 to +158 °F).

Maximum humidity: 95% non-condensing. Degree of Protection: IP 54 (Front Panel)

IP 30 (Back panel)

Enclosure: Non-flammable, ROHS compliant Installation: Flush mounting with rear brackets **Dimensions:** 102x102x53mm (WxHxD)

Panel Cutout: 92x92mm

Weight: 200 gr

EU Directives: Norms of reference: 2006/95/EC (LVD) EN 61010 (safety) 2004/108/EC (EMC) EN 61326 (EMC)

UL-CSA Certification:

UL 61010-1, 3rd Edition, 2012-05,

CAN/CSA-C22.2 File: E475547, Vol. D1

